

Wednesday 28 April 2021 South Australia



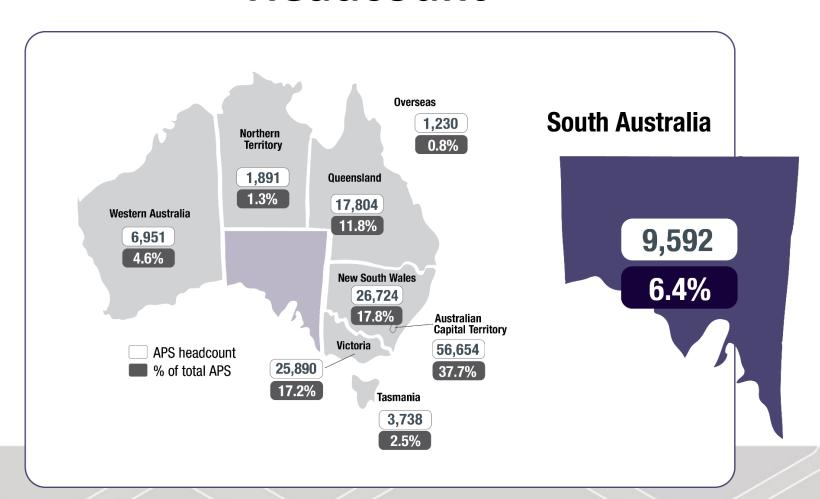




SA at a glance



Headcount





Age Groups in SA



11.3% all APS 13.3%



22.6% all APS 25.3%



28.8% all APS 28.6%



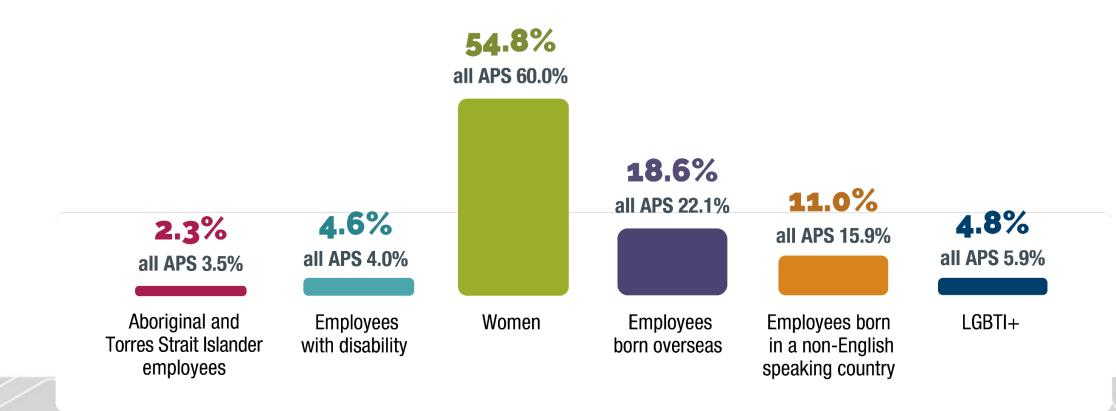
27.5% all APS 24.5%



9.8% all APS 8.3%

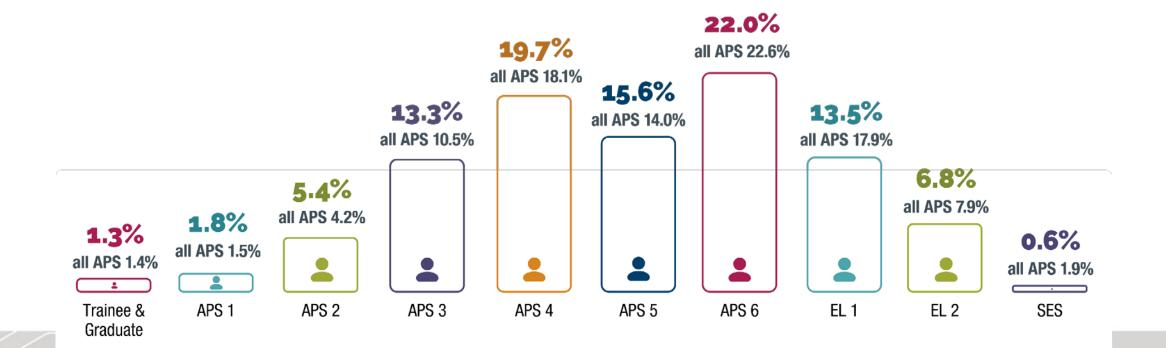


Diversity in SA





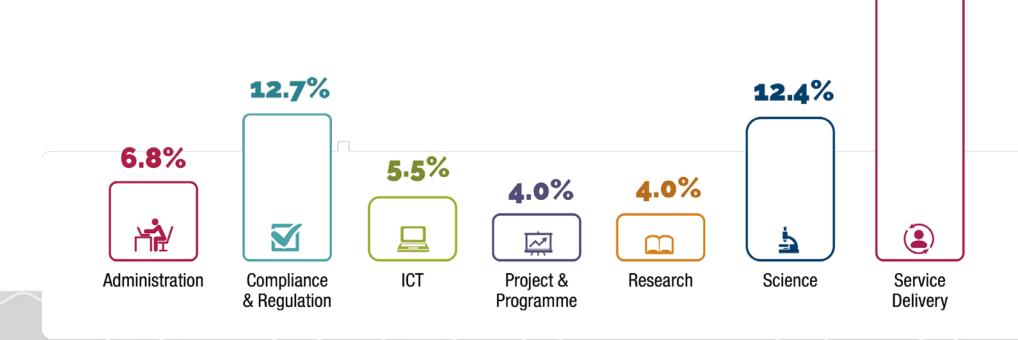
APS Classifications in SA







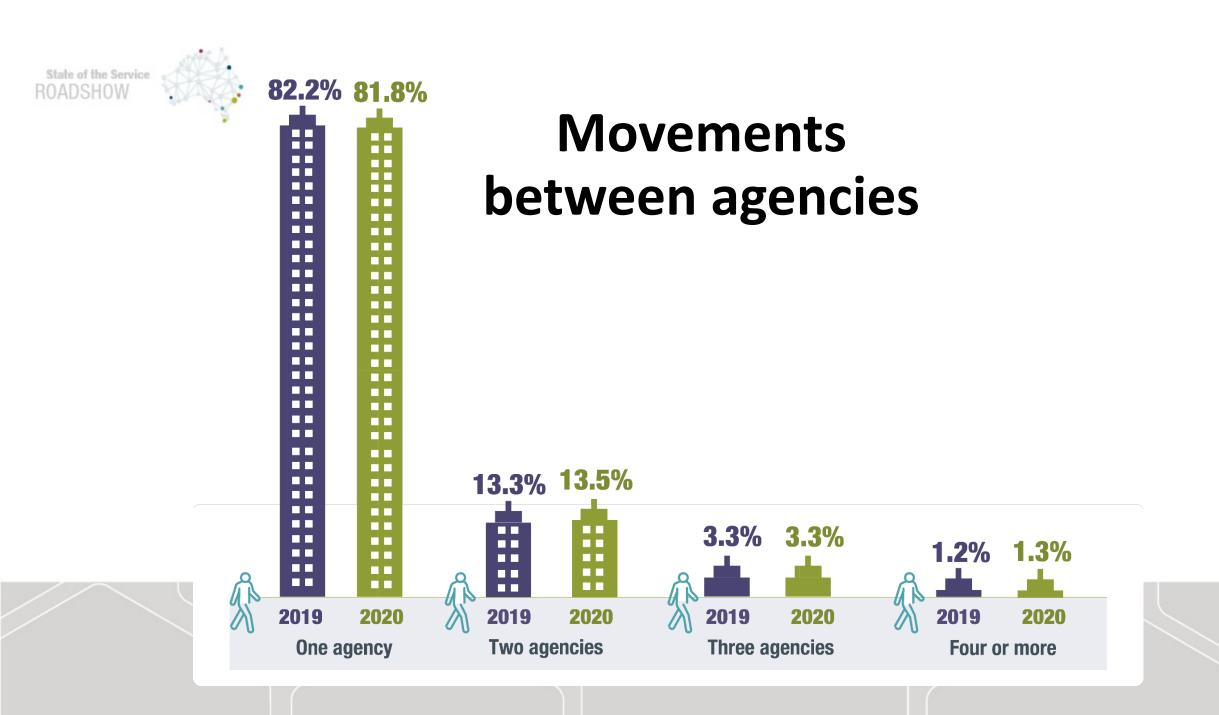
34.6%





Top 3 largest agencies in SA





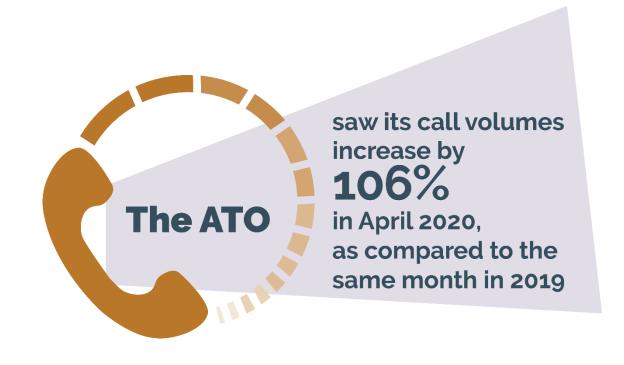




Committed to Service



Surge in demand





Employee engagement in SA





Commitment to service in SA



said they believed strongly in the purpose and objectives of the APS



said they understood how their role contributes to achieving an outcome for the Australian public



Drivers of performance for SA APS employees



65%

Increased flexibility in work practices



47%

Improved technology and a more digital environment



30%

Increased experimentation with new ideas



30%

Improved internal communication



29%

Increased clarity around priorities





Upcoming Initiatives



Embedding change

More than

2,000

APS employees surged to Services Australia

More than

8,900

APS employees were deployed within their own agencies to work on priority tasks



Investing in our skills



Attract, build and retain skills, expertise and talent

We will recruit and develop the capabilities and skills needed to be a diverse, high-performing workforce that facilitates career pathways across an outcomes-focused enterprise



Embrace data, technology and flexible and responsive workforce models

We will lead digital transformation and deploy skills, expertise and talent to where it is needed to deliver the outcomes that the Government and Australians expect



Instil integrity and purposeful leadership

We will recognise the role our leadership plays in shaping our behaviours, purpose and delivery of outcomes, and be renowned for our integrity and citizen-centric focus





Thank you